

Catalog #:	Project :	Type:
Prenared Ry ·		Date :

Traditional Flood Small (TSFL)

Outdoor Flood Light









OVERVIEW					
Lumen Package (lm)	1,000 - 3,000				
Wattage Range (W)	14 - 28				
Efficacy Range (LPW)	93 - 125				
Weight lbs (kg)	7 (3.18)				



QUICK LINKS

FEATURES & SPECIFICATIONS

Construction

- Rigid Precision Die cast-aluminum housing for durability and consistency.
- Vertical fins serve as a heat sink and resist accumulation of dust and debris.
- The Patent Pending thermal stacking heat removal technology extracts heat from within the housing moving it away from LEDs and integral components.
- Luminaire is proudly manufactured and tested in the U.S.
- Fixtures are finished with LSI's DuraGrip® polyester powder coat finishing process.
 The DuraGrip finish withstands extreme weather changes without cracking or peeling. Other standard LSI finishes available. Consult factory
- Shipping weight: 7.0 lbs in carton

Optical System

- LSI flood lights utilize individual lenses for maximum light intensity.
- Lenses are made of optical grade acrylic guaranteeing more footcandles, less glare and less wasted light.
- LSI flood lights extra wide distribution pattern is designed to provide maximum light spread for short set backs when lighting signs and washing walls.
- Minimum CRI of 70

Electrical

- High-performance driver features overvoltage, under voltage, short-circuit and over temperature protection.
- 0-10 volt dimming (10% 100%) standard.
- Standard Universal Voltage (120-277 Vac) Input 50/60 Hz
- L70 Calculated Life: >100k Hours
- Total harmonic distortion: <20%
- Power factor: >.85
- Input power stays constant over life.
- Driver Off-State Power is 0 watts.
- Components are fully encased in potting material for moisture resistance. Driver complies with FCC standards. Driver and key electronic components can easily be accessed.
- · Minimum 2.5kV surge rating
- Operating temperature: -40°C to +50°C (-40°F to +122°F).

Controls

- Optional electronic button Photocontrol.
- Apertures for field or factory installed photocontrol.

Warranty

 LSI luminaires carry a 5-year limited warranty. Refer to https://www.lsicorp.com/resources/terms-conditions-warranty/ for more information.

Listings

- Listed to UL 1598 and UL 8750.
- CSA Listed
- · RoHS Compliant.
- Suitable For Wet Locations.
- Meets Buy American Act requirements.
- DesignLights Consortium® (DLC) qualified product. Not all versions of this product may be DLC qualified. Please check the DLC Qualified Products List at www.designlights.org/QPL to confirm which versions are qualified.



Type : _____

ORDERING GUIDE

TYPICAL OF	TYPICAL ORDER EXAMPLE: TSFL LED 2L UNV DIM 40 BLK							
Prefix	Lumen Package	Distribution	Voltage	Dimming	Color Temperature	Color Rendering	Finishes	Options/Controls
TSFL LED - Small LED Flood Light	2L - 2,000 Lumens	(Blank) - Flood Optic (6x6)	UNV - 120-277V	DIM - Dim to 10% (0 to 10V)	30 - 3,000K CCT 40 - 4,000K CCT 50 - 5,000K CCT	Blank - 70 Color Rendering Index	BZA - Bronze BLK - Black WHT - White	PCI 120 - 120V Photocontrol PCI 208-277 - 208V - 277V Photocontrol TR - Trunnion
TSFL LED - Small LED Flood Light	1L - 1,000 Lumens 3L - 3,000 Lumens	W - Extra Wide (7x7)						



Need more information? Click here for our glossary Have additional questions? Call us at (800) 436-7800



PERFORMANCE

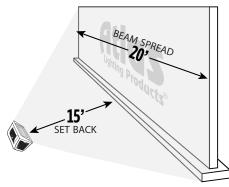
Delivered Lumens									
Distribution	CDI	3000K CCT		4000K CCT		5000K CCT		Wattana	
Lumens	Distribution	CRI	Delivered Lumens	Efficacy	Delivered Lumens	Efficacy	Delivered Lumens	Efficacy	Wattage
11.	W	70	1629	121	1629	121	1682	125	14
2L	F		1978	93	1978	93	2194	103	21
3L	W		3132	114	3132	114	3261	118	28

^{*}LEDs are frequently updated therefore values are nominal.

Energy Savings							
L	Annual Savings						
Wattage	Annual Cost	Source Wattage	Source Wattage				
13	\$6	50	72	\$52	\$46		
27	\$12	70	90	\$59	\$47		
27	\$12	100	129	\$77	\$65		

DLC Listings						
	3000K	4000K	5000K			
Lumens	DLC Prod. ID	DLC Prod. ID	DLC Prod. ID			
11.	PLJ32A6LCN7G	PLHCVOYXCT4B	PLWSER5KXJ4B			
3L	PLBSGBDATMYK	PLTJJTWUJB3H	PLTEBALAK4XJ			

PHOTOMETRICS Back to Quick Links



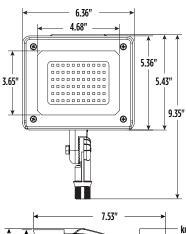
See Chart A for Footcandle Readings

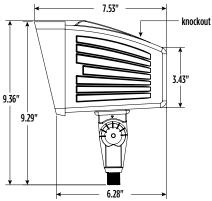
Footcandle Readings (Chart A)								
Lumens	Lumens 0' 5' 10' 15'							
11.	3.36	2.73	1.63	-				
3L	3.83	3.41	2.49	1.63				

A Have questions? Call us at (800) 436-7800

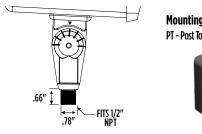
PRODUCT DIMENSIONS

Weight: 7 lbs. EPA: 0.33





Knuckle (standard)



Mounting Accessory PT - Post Top Fitter (item # 660385)



Trunion

