

AirLink 5AMP Power Pack

Part The 5AMP power p device that controls

load based on input f

ceiling-mounted wire sensors. An optional lo closure output is availal occupancy status to 3rd-HVAC controllers. Commi nes & ceiling-me devices, such as wireless s wireless sensors, is accomp hed using Lutron Clear Connect RF Technology.

Applications





Conference rooms





Features

- · All AirLink wireless controls are compatible with the wireless hub which enables a simple setup process using a standard web browser on any Wi-Fi enabled phone, tablet or computer. The hub also enables control and monitoring of all wireless devices
- · Capable of switching 5A of general-purpose loads
- Optional low-voltage dry contact closure output provides integration to building management systems, HVAC, VAV, etc.
- Receives wireless inputs from up to 10 wireless switches, 10 ceiling-mounted wireless occupancy/vacancy sensors & 1 ceiling-mounted wireless daylight sensor
- Mounts to a junction box through a standard half-inch (NPT) trade size) knockout
- LED status indicator shows current load status & provides programming feedback
- · Power failure memory: If power is interrupted, connected loads will return to the previous level prior to interruption
- Daylighting can be overriden by pressing the ON button on any associated wireless switch. Daylighting is re-enabled after 2 hours or after the room become unoccupied

Specifications

Regulatory Approvals

- COFETEL
- · CSA & IC
- Complies with requirements for use in a compartment handling environmental air (plenum) per NEC® 2011 300.22(C)(3)
- UL Listed, UL 2043 Plenum Rated, NOM, and FCC Approved. Complies with the limits for a Class B digital device, pursuant to Part 15 of the FCC Rule

Power / Load

- Operating voltage: 120 277 V
 ○ 50/60 Hz
- · Maximum load: 5A general purpose. No minimum load requirements
- · Load types include (but are not limited to): Incandescent, MLV, ELV, Resistive, Inductive, Magnetic fluorescent, Electronic fluorescent
- Motor rating: 1/6 HP (120V⊙), 1/3 HP (277V⊙)

Certifications & Affiliations















Specifications (continued)

Environmental

Ambient Operating Temperature: 32°F to 131°F (0°C to 55°C), 0–90% humidity, non-condensing; indoor use only

Range

Lutron Clear Connect RF Technology allows for 30ft (10m) of range

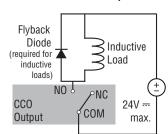
Softswitch


- Lutron's Softswitch circuit eliminates relay arcing at mechanical contacts
- Extends relay life to an average of 1 million cycles
- · Output is non-latching

Conact Closure Output (CCO version only)

- Provides occupancy status to 3rd-party equipment such as building management systems, HVAC & VAV controllers
- Provides both normally open (MNO) and normally closed (NC) dry contacts
- Maintained output type
- CC0 terminals accept 20 to 16AWG (0.5 to 1.5mm2) solid or stranded wire
- · Output is latching
- · Not for voltages greater that 24V
- The CCO is not rated to control unclamped inductive loads. Inductive loads include, but are not limited to: relays, solenoids, and motors. To control these types of equipment, a flyback diode must be used (DC voltages only)

Conact Closure Output



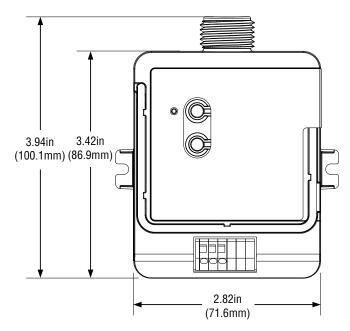


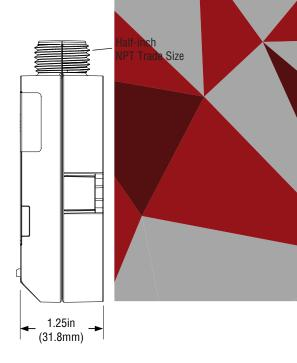
Ordering Information

Part #	Catalog #	Description
632641	ALPP 5ACC	AirLink System — 5AMP Power Pack, ON/OFF, contact closure output
622559	ALPP 5A	AirLink System — 5AMP Power Pack, ON/OFF

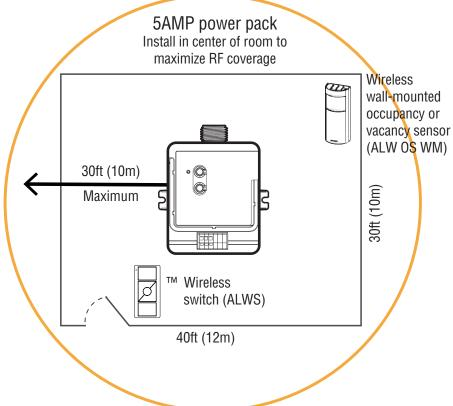


Dimensions



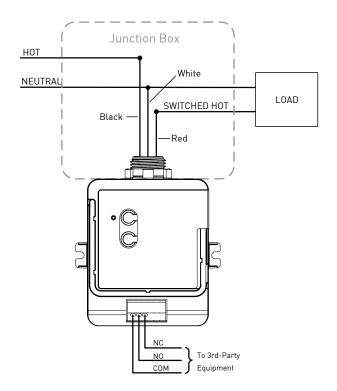


Fixture Range





Wiring Diagram



CCO Operation affected only by associated occupancy or vacancy sensors

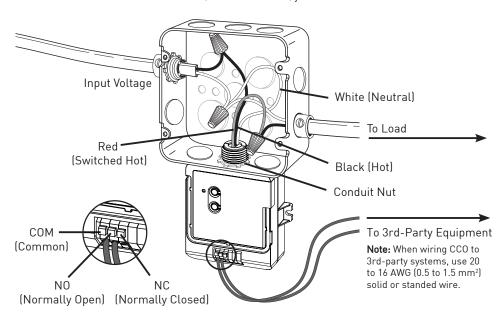
Room Occupied: NO = Close NC = Open

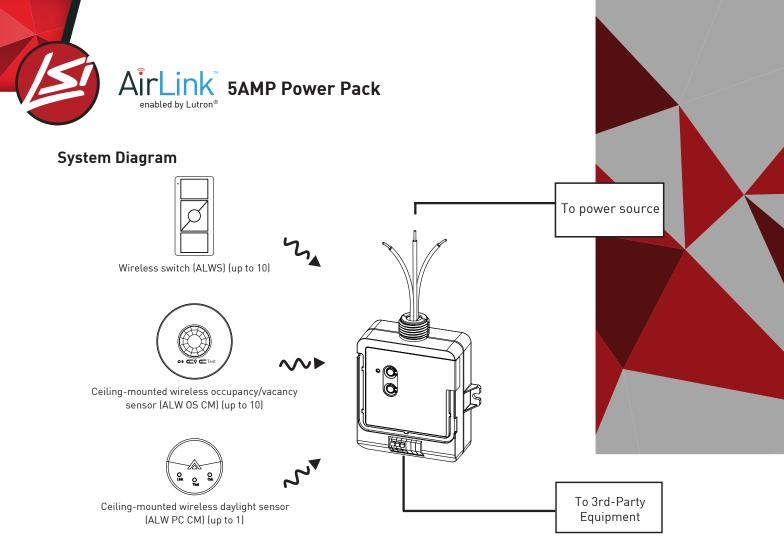
Room Unoccupied: NO = Open NC = Close

Antenna

Installation Inside Junction Box

In some applications, an the power pack can be installed inside a 4in X 4in (102mm X 102mm) junction box.





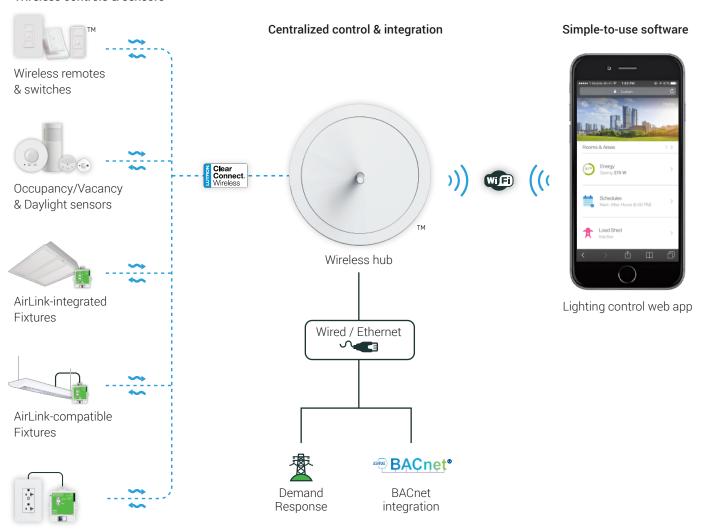
Default Operation

Transmitting Device	Transmitted Command	Load Relay Default Action	CCO Default Action
	On	Close	No Action
Wireless Switch	Off	Open	No Action
Wireless Switch	Raise/Lower	No Action	No Action
	Preset	Close	No Action
Ceiling-Mounting Wireless	Occupied	Close	NO = Close NC = Open
Occupancy Sensor	Unoccupied	Open	NO = Open NC = Closed
Ceiling-Mounted Wireless	Occupied	No Action	NO = Close NC = Open
Vacancy Sensor	Unoccupied	Open	NO = Open NC = Closed
Ceiling-Mounted Wireless	Ambient Light Below Target Level	Close	No Action
Daylight Sensor	Ambient Light Above Target Level	Open	No Action



The AirLink System

Wireless controls & sensors



Contact LSI Controls

Plug load controllers







For more information on AirLink, visit our website at www.lsi-airlink.com/airlink