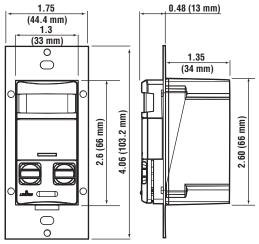
DUAL RELAY WALL SWITCH MULTI-TECHNOLOGY OCCUPANCY SENSOR (WS OS M2DR)



DIMENSIONS



BASIC OPERATION - The PIR is used to detect motion and turn lights ON, while either technology is used to keep lights ON while occupied. This allows the Ultrasonic (U/S) to be set to higher sensitivity levels minimizing false OFF conditions. The PIR portion gives immunity to false ON through a specialized lens that divides the field-of-view into sensor zones. When a person passes into or out of a sensor zone, the sensor detects motion and switches the primary lighting load ON while the secondary relay operates in manual-ON/auto-OFF. The lights will remain ON as long as there is an occupant moving through the sensor zones. The U/S sensors give maximum sensitivity and range in difficult spaces with irregular shaped rooms and partitions that can block the PIR field-of-view. The WS OS M2DR also features the ability to turn off PIR or U/S to become a single tech device.

APPLICATIONS

- Retrofit
 Conference rooms
 Storage areas
- Restrooms Private & executive offices Classrooms
- Lounges Training areas Multi-media Rooms
- Multi-location switching (similar to 3-way) Lounges
- Daylight harvesting
 Day care centers
- Retrofits Bi-level or A/B switching
- Multi-location switching (similar to 3-way)

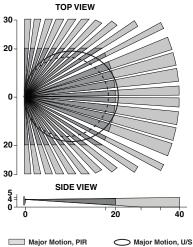
FEATURES

- Provides automatic lighting control for two separate banks of fluorescent, incandescent, or lowvoltage lighting from a single unit.
- The second relay is a manual-ON only with a maximum 30 minute time-out for maximum energy savings to comply with CEC Title 20/24
- Fits in a standard single-gang wall box and replaces two single-pole wall-switches for fast and easy installation.
- · Low-profile design eliminates obtrusive "scanning-device" look.
- 180° field-of-view provides approximately 2400 square feet of coverage, suitable for a variety of commercial areas.
- · Convenient pushbuttons provide manual-ON/OFF light switching of each load at any time.
- Segmented Fresnel lens provides optimum sensitivity and performance. Designed with an
 extensive "minor motion" area where even slight body movements will be detected.
- · Vandal resistant PIR lens.
- Patented blinders adjustable horizontal field-of-view (PIR) may be adjusted between 180° and 60° of arc by using integral blinders located on either side of the lens. No masking tape required.
- Manual-ON/auto-OFF mode for installations where manual-ON switching is required but auto-OFF switching is still desired for CEC Title 20/24 energy savings.
- To comply with CEC Title 20/24, LED indicator light flashes when sensor detects motion to verify detection is active. Green flashes for ultrasonic, red flashes for PIR.
- Time delay adjustment for delayed-OFF time settings of 30 seconds (for walking test), 10
 minutes, 20 minutes, and 30 minutes. Allows customized adjustments to maximize energy
 savings.
- Light sensor measures the ambient light in the room when it first detects motion and leaves the lights OFF (hold-off) if there is enough light in the room or turns the lights connected to the first relay ON if there is not enough light in the room.
- Self-Adaptive technology eliminates callbacks for adjustments. Time delay and sensitivity settings are continually adjusted to occupant patterns of use in auto adapt mode.
- Exclusive Walk-Through feature provides increased energy savings by not leaving the lights ON for an extended period after only momentary occupancy.
- Non-Adaptive Mode disables self-adjusting delayed-OFF time and walk-through feature in applications where these feature are not desired. Optional manual adjustment for delayed-OFF time settings allows customized adjustments to maximize energy savings.
- Vacancy confirmation; when the time out expires and the relay turns OFF, a 30-second vacancy confirmation exists to turn the relays back ON.
- False detection circuitry.
- U/S technology provides excellent minor motion sensitivity.
- Ability to disable PIR or U/S for added flexibility.
- Presentation Mode feature for slide or film presentations allows pushbuttons to turn lights OFF and keep them OFF while the room is occupied.
- Exclusive High Inrush Stability (H.I.S.) Circuitry. Specifically designed to handle today's high inrush electronic ballast loads and offer unmatched durability and service.
- One unit can be used for 120V through 277V lighting. Compatible with both electronic and magnetic ballasts.
- True zero-cross relay switches at the zero crossing point of the AC power curve to ensure maximum contactor life and compatibility with electronic ballasts.



DUAL RELAY WALL SWITCH MULTI-TECHNOLOGY OCCUPANCY SENSOR (WS OS M2DR)

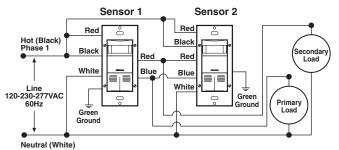
FIELD OF VIEW



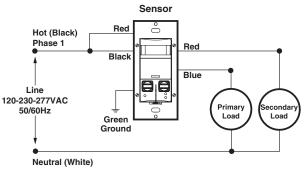
Provides a 180° field-of-view with a maximum coverage area of approximately 2400 square feet. The maximum major motion sensing distance in front of the sensor is 40 feet, and side to side is 30 feet. The "minor-motion" zone detects relatively small body movements and allows the lights to stay ON even though a person may not be moving or walking around the room. This zone is approximately 40 feet by 20 feet.

Major Motion, PIR (CCC) Major Motion, U/S

WIRING DIAGRAMS



MULTI-LOCATION



Note: Ground wire must be connected.

SPECIFICATIONS

SF LUII IGATIONS					
ELECTRICAL					
Line Voltage		120-230-277 VAC			
Power Consumption		120V		140mW	
		277V			360mW
Operational Frequency		50/60Hz			
Ultrasonic Operating Frequ	ency	40kHz			
Wire Designation	gnation		Primary Relay- No. 16 AWG leads: Line-Black Load-Blue Ground-Green White-Neutral (where provided)		Secondary Relay- No. 16 AWG iso- lated contact leads: (2) Red
Load Rating		Primary Relay: Fluorescent: 1200VA @ 120V 2700VA @ 277V Incandescent: 800W @ 120V		Secondary Relay: Fluorescent: 800VA @ 120V 1200VA @ 277V Incandescent: 800W @ 120V Motor: 1/4 HP	
ENVIRONMENTAL					
Operating Temperature Range			32°F to 104°F (0°C to 40°C)		
Storage Temperature Range			-50°F to 185°F (-10°C to 85°C)		
Relative Humidity			20% to 90% non-condensing		
OTHER					
Listings	ETL/cETL Listed, CSA, CEC Title 20/24 Compliant, FCC Compliant, NOM				
Warranty Limited Five-Year Warranty					

ORDERING INFORMATION

PART NO.	CAT. NO.	DESCRIPTION
596046	WS OS M2DR WH	Wall Box Multi-Tech 180º/2100 sq. ft. Dual Relay (120/277 VAC) White
596047	WS OS M2DR IV	Wall Box Multi-Tech 180º/2100 sq. ft. Dual Relay (120/277 VAC) Ivory

