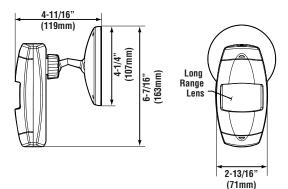
MULTI-TECHNOLOGY WALL/CORNER OCCUPANCY SENSOR (OS 12W M WH)



DIMENSIONS



BASIC OPERATION - Occupancy sensors have two tasks: 1) Keeping the lights on while the room is occupied. 2) Saving energy by keeping the lights off while the room is unoccupied.

Passive infrared technology is an excellent and precise sensing of motion for turning the lights on, but lacks sensitivity for minor motion at distances. Ultrasonic (U/S) technology provides maximum sensitivity with continuous reflective high frequency waves. This is opitmal for keeping the lights on.

The OS 12W M combines the benefits of both PIR and U/S technologies for unrivaled performance and reliability.

APPLICATIONS

- Cafeterias
 Classrooms
 Conference rooms
- Computer rooms
 Day care centers
 Workspaces
- Offices with cubicles
 Partitioned restrooms
- Executive, private and open offices

FEATURES

- Multi-Technology: By using both PIR and U/S signals, the sensor minimizes false triggering for high reliability.
- Flexible Base Mounting: Supplied twist-and-lock base mount permits fast alignment. Supplied cover hides mounting hardware and wires. Can be used with raceways for hard surface installations. Adjustable canopy for wall or ceiling mount.
- Wide Coverage: Over 1200 sq. ft of coverage.
- Fast, Simple Installation: A single mounting post and three color coded wires make installation easy.
- Self-Adjusting: Internal microprocessor continually analyzes, evaluates and adjusts sensitivity and time delay settings. Performance is kept at a maximum and user complaints are eliminated.
- Non-Volatile Memory: Learned and adjusted settings saved in protected memory are not lost during power outages.
- Timer Setting Feature: Automatic 30sec 30min. Test mode 6sec with auto exit programming.
- Ambient Light Recognition: A Light Sensor prevents lights from turning on when the room is adequately lit by natural light.
- Walk-Through: Provides increased energy savings by decreasing the time delay to 2.5min when someone momentarily walks through the monitored space.
- Custom off-white color matched for shaded ceiling/corner spaces and most common ceiling tiles.
- Uses OSPP xx Series Power Pack: Uses Class 2, 24 volt wiring, three wire connection (low voltage). Multiple sensors can control single or multiple power packs.
- Power base (OSPB 15A) available for line voltage applications
- High Motion Sensitivity: The large lens area and multi-element lens design give excellent range and sensitivity.
- · Infrared Sensing: High sensitivity 9.8 micron detector dual element.
- Device: High-impact housing and injection molded plastic. Color coded wire leads are 6" long (16.24 cm).
- Lens: 110° aperture, lens opening 2.2" x 1.47", 36 elements (72 zones) small motion range 31 ft, large motion 68 ft

HOW THE OS AUTOMATICALLY ADAPTS

Condition	Example	Self-Adaptive Reaction
Timer Left In Test Mode - Thes ensor remains in a 6 sec. test mode.	An installer accidentally leaves the sensor in the 6 sec. timer test mode and the lights may go off or on every 6 sec.	The sensor automatically resets the timert o 10 min. after 15 min of test mode.
False-On - The sensor incorrectly turns the lights on.	The sensor detects movement in the corridor or hallway and the room lights turn on.	After an initial movement is sensed, if another movement is not sensed withinthe timer setting then the delayed off times etting is automatically reduced.
False-Off - The sensor incorrectly turns the lights off.	The sensor does not detect movement because an occupant sits virtually motionless at a desk and the lights turn off.	If motion is sensed within a short period after the lights go off, then the current delayed off-time setting is increased.



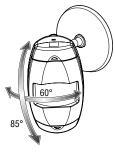
_ Catalog #

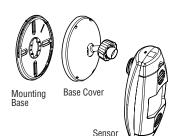
MULTI-TECHNOLOGY WALL/CORNER OCCUPANCY SENSOR (OS 12W M WH)

PRODUCT DATA

ADJUSTMENT RANGE

MOUNTING BRACKET





DIP SWITCH SETTINGS

SWITCH		SWITCH FUNCTIONS	SWITCH SETTINGS
	BANK A	OFF	ON
A1	N/A	Multi-Tech	Single Tech
A2	N/A	PIR	Ultrasonic
A3	Manual Mode	Auto Adapting Enabled	Auto Adapting Disabled
A4	Walk-Thru Disable	Walk-Thru Enabled	Walk-Thru Disabled
	BANK B		
B1	Override to On	Auto Mode	Lights forced On
B2	Override to Off	Auto Mode	Lights forced Off
B3	Test Mode	OFF'ON'OFF	Enter/Exit Test Mode
B4	LED Disable	LEDs Enabled	LEDs Disabled

*Bold items are factory defaults

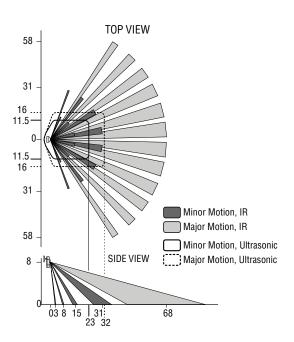
SPECIFICATIONS

ELECTRICAL		
Power Requirements	24 VDC, 25 mA (.6W) from OSPPxx Power Pack or OSPB15A Power Base	
Power Consumption	25mA Stand-by	
Output	24 VDC active high logic control signal with short circuit protection	
CONTROLS		
Ultrasonic (U/S) Sensitivity	0 to 100%: red knob (factory setting: 75%)	
Infrared Sensitivity	0 to 100%: green knob (factory setting: 50%)	
Light Sensor	Blue knob 20 to 3,000 Lux. Factory set at 100% (Grey wire required)	
Time Delay	30sec-30min; black knob (Factory setting: 10min)	
INDICATORS		
Red LED	Infrared motion technology	
Green LED	Ultrasonic (U/S) motion technology	
ENVIRONMENTAL		
Operating Temperature Range	32°F to 104°F (o°C to 40°C)	
Relative Humidity	0% to 95% non-condensing, for indoor use only	
OTHER		
Mouting Height	8-10 feet	
Listings	CUL/US Certified, meets ASHRAE Standard 90.1 and CEC Title 24 requirements	
Warranty	Limited Five-Year Warranty	

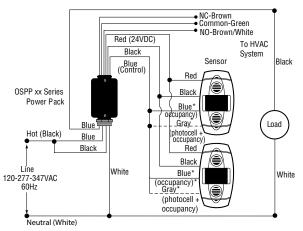
ORDERING INFORMATION

PART NO.	CAT NO.	DESCRIPTION
596053	0S 12W M WH	Wall/Corner Mount Multi-tech Occupancy Sensor 115º/1200 sq. ft. 24V DC

FIELD OF VIEW (in feet)



PHYSICAL WIRING





Catalog #