# **Installation and Assembly Instructions** Mirada Post Top Area Light (MPP or MPH) Series



### WARNING

### Risk of fire, electric shock, injury or property damage

Risk of electric shock--Disconnect power to equipment before installing or servicing.

This equipment must be installed according to all applicable codes & ordinances.

Installation and service of this equipment must be performed by qualified service personnel.

Do not install damaged equipment.

Read these instructions before installing, servicing or maintaining this equipment.

Save these instructions for maintaining and servicing.

# **!** CAUTION

Failure to follow instructions or altering equipment could result in damage and void warranty.

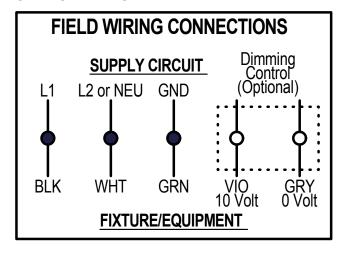
Edges may cut--wear gloves while handling or servicing this equipment.

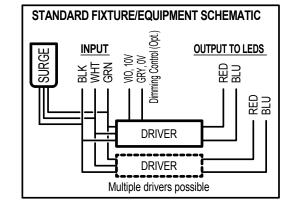
Inspect equipment for damage from shipping and handling.

#### **LUMINAIRE INSPECTION**

1. Remove the luminaire from the carton and inspect luminaire for damage. Do not install a damaged luminaire.

#### WIRING INFORMATION





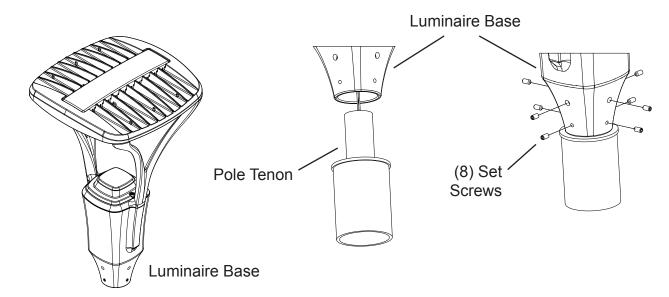
**Installation Questions** Call LSI Field Service Dept.

800-436-7800 ext. 3300

# **Installation and Assembly Instructions** Mirada Post Top Area Light (MPP or MPH) Series

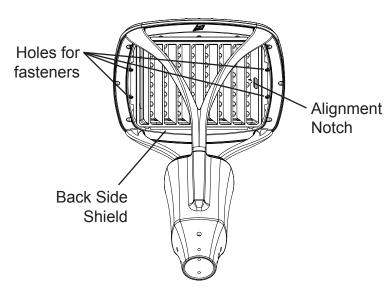
### **Luminaire Preparation and Mounting to Pole**

- 1. Verify the luminaire optic type (2, 3, 5W, FT, FTA, etc.) agrees with site lighting plan for the specific pole location.
- 2. Slide luminaire wires down pole and place luminaire on pole tenon.
- 3. Fasten luminaire to pole per the figure below. Tighten fasteners to 20 ft-lbs.
- 4. Make wiring connections at the base of the pole through wireway.



### **Back Side Light Shield Attachment**

- 1. Locate (4) holes in lens frame for attaching Back Side Shield.
- 2. Align and place Back Side Shield notch to "Arrow symbol" on optic.
- 3. Attach Back Side Shield to Lens Frame with (4) self-threading fasteners provided.



**Installation Questions** Call LSI Field Service Dept. 800-436-7800 ext. 3300

LSI Industries Inc. 10000 Alliance Rd. Cincinnati, OH 45242 www.lsi-industries.com 693215 Rev. 08-24-18