LOW WALL WINE UNIT





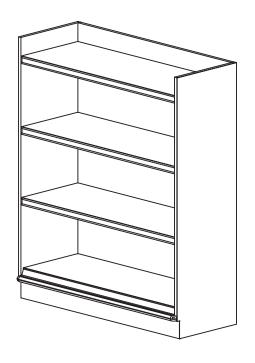
LOW WALL WINE UNIT

DESCRIPTION

All of our shelving is designed to meet the unique requirements of wine and liquor display, including weight capacity, labeling and various merchandising options.

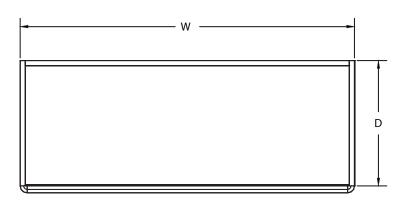
FEATURES

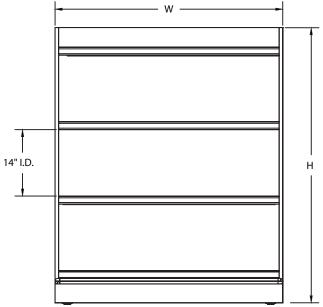
- 4 Levels of Merchandising Area for Wine/Liquor
- JSI Metal Reinforced Anti-Sag Shelf Support
- Heavy Duty Levelers for Easy Installation
- Wooden PTM
- ABS Shelf Liners
- Variety of Colors/Options



APPLICATIONS

 Create a Run of Units for a Wall or an Island Display or Use as an End Cap





| STYLE | ITEM # | SIZES W x D x H |
|---------------|-----------|--|
| LOW WINE UNIT | C-WD-L-IN | 36" × 18" × 58" 36" × 24" × 58" 48" × 18" × 58" 48" × 24" × 58" |